Montefiore

The Montefiore ACO and Behavioral Health Integration: A Work in Progress

Henry Chung, MD Bruce Schwartz, MD

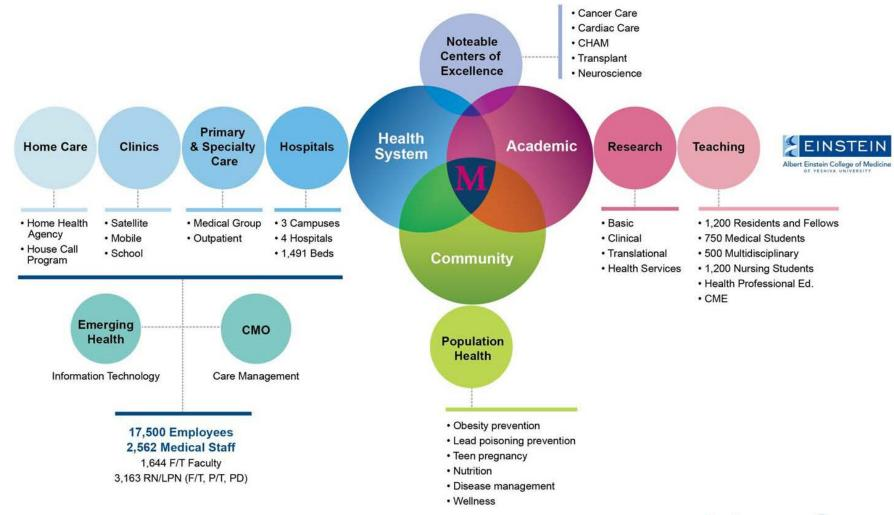


Agenda

- Describe the Montefiore Medical Center delivery system and experience in managing vulnerable populations
- Provide an overview of the Montefiore ACO and its focus on behavioral health integration
 - Rationale and approach
 - PCMH and collaborative care models
 - Challenges and Next Steps



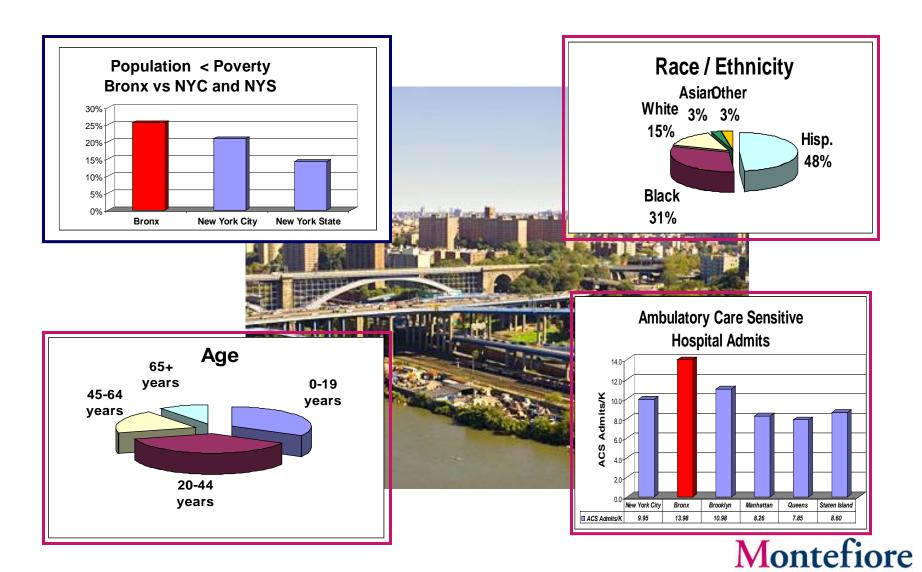
Montefiore Medical Center – University Hospital of the Albert Einstein College of Medicine



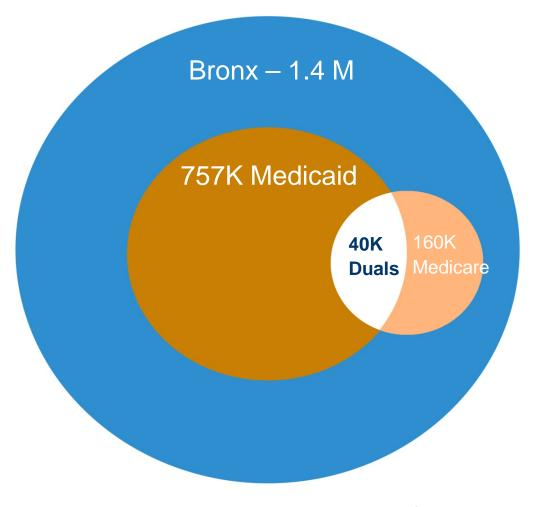


The Bronx:

Poor, Minority, Young, Heavy Disease Burden



Bronx Population Overview



Bronx Total Health Care Spend = \$13.4B Bronx Duals Spend = \$1.5 B



Experience with Managing Populations



IPA and Montefiore Care Management

Montefiore IPA/MBCIPA

- Formed in 1995
- MD/ Hospital Partnership
- Contracts with managed care organizations to accept risk
- Over 1,900 physician members
 - 400 PCPs
 - 1500 Specialists

CMO and UBA Montefiore Care Management

- Established in 1996
- Montefiore subsidiary
- Performs medical and behavioral care management delegated by health plans as well as other administrative functions, e.g. claims payment, credentialling



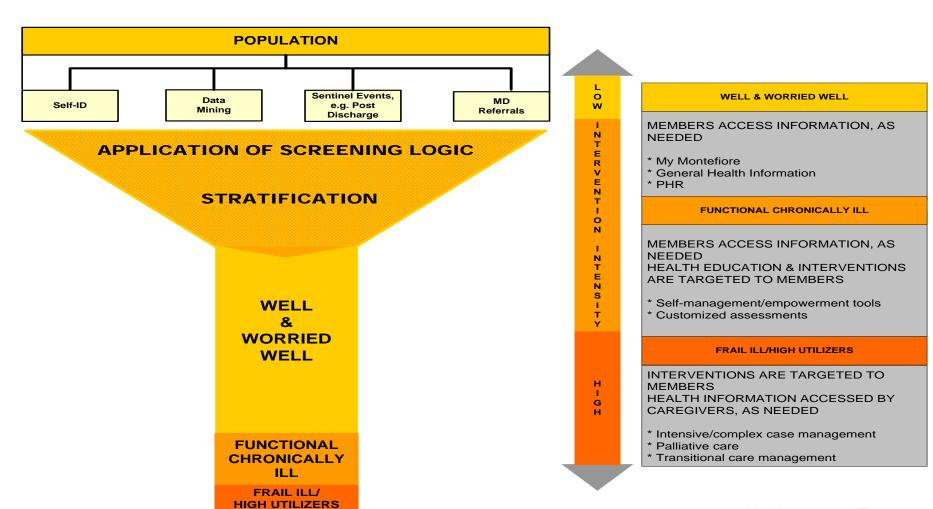
Montefiore's Risk and/or Value-Based Population and Revenue

Source	2012 Population	2012 Est. Revenue	2013 Population	2013 Est. Revenue
Risk Contracts	140,000	\$850 m	185,000	\$1,085 m
Shared Risk	78,000	\$490 m	80,000	\$685 m
Medicaid health Home (Care Coordination)	5000	\$5 m	5000	\$5 m
	223,000	\$1,345 m	270,000	\$1,775 m

The organization is moving from a transaction-oriented business to a value-based source of revenue.



Care Guidance: Population Health Management Strategy





University Behavioral Associates

Founded by the Department of Psychiatry and Behavioral Sciences

Goals were to:

- 1. Engage in risk contracting to restrict the intrusion of health plans and BHOs into clinical care
- 2. Establish a strong identity for behavioral health aligned with population health initiatives
- 3. Transform behavioral managed care into a quality-driven, provider friendly and patient-centered practice



University Behavioral Associates

Initial focus on risk contracting with HMOs, PHSPs and Med-Surg IPAs

Provider network – Montefiore Behavioral Care IPA

- Bronx, lower Westchester and Manhattan
- Strong psychiatric network along with psychology/social work
- Incentivize faculty/MDs to participate via innovative payment methodologies (contact capitation)

Network Management and Development

- Maintain and re-route care in-network
- Flexible reimbursement strategies (salaried providers, fee-forservice, case rates, bonuses based on achieving quality measures or surpluses)
- Behavioral services in primary care



Inclusion of Behavioral Care in the PCMH: Key Goals

- Model development for delivery of behavioral care in primary care settings (FQHCs, case rates, FFS, grants, telephonic consultation for depression management, etc)
- Goal: Extension of behavioral EMR (Mindlinc) and utilization/quality oversight of behavioral care provided by increasing activity by on-site social work and psychology staff
- Quality improvement of behavioral care
- Coordination of medical and behavioral care
- Case management services both telephonic and on-site
- Financial modeling and monitoring of behavioral care impact on medical costs



THE MONTEFIORE ACO



CMS Pioneer ACO Program

- Serves Medicare fee-for-service beneficiaries
- Program started January 1, 2012
- Scheduled to last 3-5 years
- ACO must receive majority of revenue from outcomes-based health plan contracts by Dec. 2013
- Patient satisfaction and quality standards

Pioneer ACO Model (Cont'd)

 Designed for organizations with prior experience managing population-based, performance risk

 Applicants must have the provider infrastructure and technology already in place



Pioneer ACO Model Reimbursement

- No up-front payments
- Does not alter current FFS billing practices

 Cost benchmark established each year based on historical expenditures/patient characteristics



Key to Success: Care Manage High-risk Patients

- Analysis of patient-level clinical and billing data
 - Use of predictive modeling tools
- Sentinel events
 - Post-discharge calls
 - Emergency department and inpatient case managers
- Physician referrals
- Patient self-referrals

Montefiore ACO Interventions

- ED Case Management
- Post-discharge calls
- Expand PCMH
- SNF initiative (readmissions)
- Care Guidance (care management)
- House Calls (medical home visit program)
- Integrated medical and behavioral care management
- Clinical pathways

Quality is Essential

- No shared savings payments will be received if quality thresholds are not met
 - Year 1: based only on reporting
 - Years 2 and 3: mix of performance and reporting
 - Results will be compared to national benchmarks
- Measures emphasize the ambulatory setting
- Data will be derived from
 - Patient satisfaction surveys
 - Claims and administrative data
 - Medical record and EMR reviews



Quality Evaluation

- 33 quality metrics in 4 domains:
 - –Patient/Caregiver Experience
 - –Care Coordination and Patient Safety
 - -Preventive Health
 - -At-Risk Populations



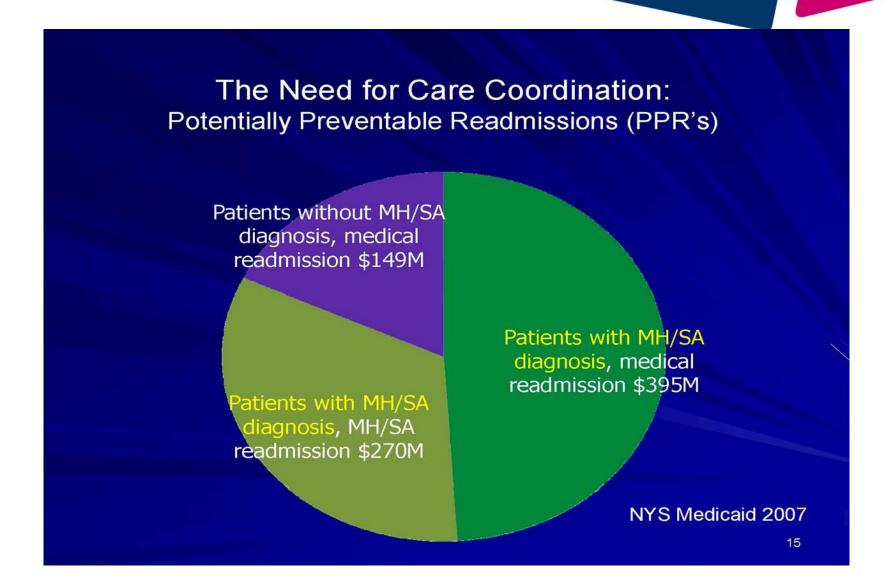
Quality Metrics - Preventive Care

Preventive Measures	Method of Data Submission
Influenza Immunization – MU Menu CQM and 2012 EHR-based PQRS	GPRO Web-Interface
Pneumococcal Vaccination – MU Menu CQM	GPRO Web-Interface
Adult Weight Screening and Follow-up – MU Core CQM	GPRO Web-Interface
Tobacco Use Assessment and Cessation Intervention - MU Core CQM and 2012 EHR based PQRS	GPRO Web-Interface
Depression Screening and Followup	GPRO Web-Interface
Colorectal Cancer Screening – MU Menu CQM	GPRO Web-Interface
Mammography Screening – MU Menu CQM	GPRO Web-Interface
Adults 18+ who had BP Measured in previous 2 years	GPRO Web-Interface



RATIONALE FOR BEHAVIORAL HEALTH INTEGRATION





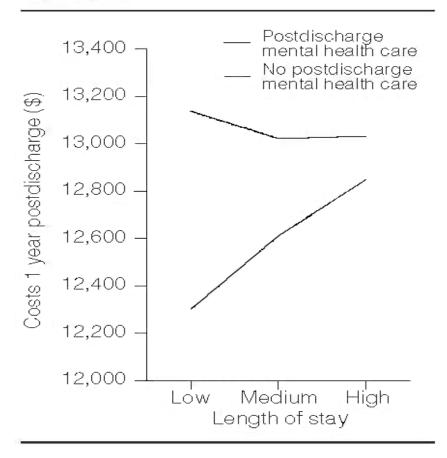


Post Discharge Behavioral Healthcare

Associated with Decreased Costs

Figure 1

Interaction between length of stay and postdischarge mental health care for patients with moderate health care costs

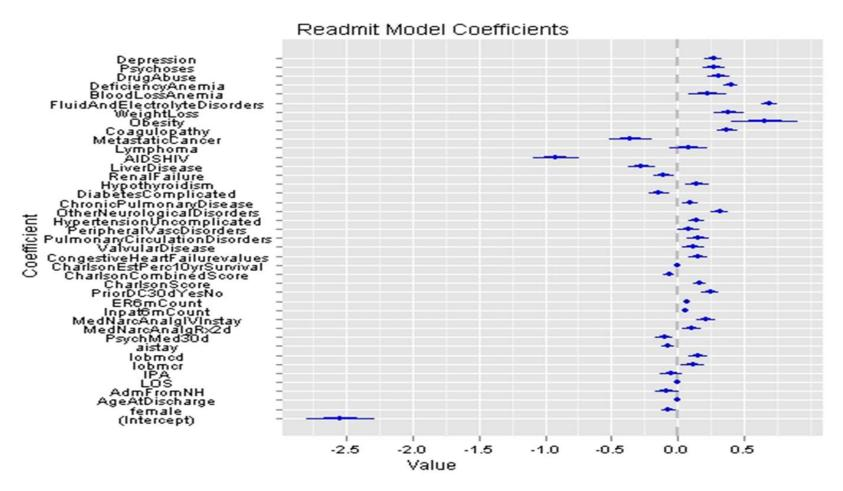




Montefiore ACO Population: Medical and Behavioral Patient Expenses

Values	Non-Mental Health	Mental Health	Total
# Beneficiaries	14,972	6,921	21,893
Average HCC (Calculated)	1.2248	1.9950	1.4757
\$ Claims Paid	\$153,044,474	\$202,915,796	\$355,960,270
# Inpatient Admissions/1000	245	906	454
% MMC Inpatient Admissions	53%	42%	46%
\$ Claims PMPY	\$10,222	\$29,319	\$16,259
% Total Beneficiaries	68%	32%	100%
% Total Paid	43%	57%	100%
% Inpatient Paid	36%	48%	43%
% Outpatient Paid	17%	8%	12%
% Physician Paid	24%	16%	19%
% SNF Paid	6%	16%	12%.

Readmission Predictive Model Pilot: Impact of Behavioral Health Comorbidity





Evidence Based and Evolving Aspects of BH Integration for Populations



What types of BH integration Models DO NOT Work?

- Primary Care management alone
- Screening in Primary Care and then External BH Referral
- Simple Co-Location (Placing BH Staff in Primary Care or Located Nearby)



Patient Centered Health Homes

- Team based care using the Collaborative Care Model
 - Screening and Assertive Followup
 - Partnership with PCP and staff using measurement based approaches and stepped care
 - Care management to provide safety net and behavioral activation
- Supported by IMPACT, RESPECT-D, TEAMcare, SBIRT, and many real world implementations
- Appears cost effective; possibly cost saving in patients with chronic medical illness and BH disorders
- Not sustainable based on FFS payments alone

Montefiore



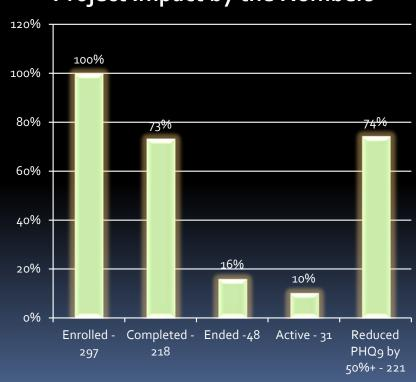
MMG CFCC Summary of Project Impact

Measures

- Enrolled 297 total patients into Project Impact
- 218 (73.4%) of those enrolled have completed program, kept all appointments
- 48 (16%) ended program by choice. Did not keep appointments
- 31 (10.4%) are still actively working on reducing their PHQ9 scores
- 221 patients reduced their PHQ 9 scores by 50%

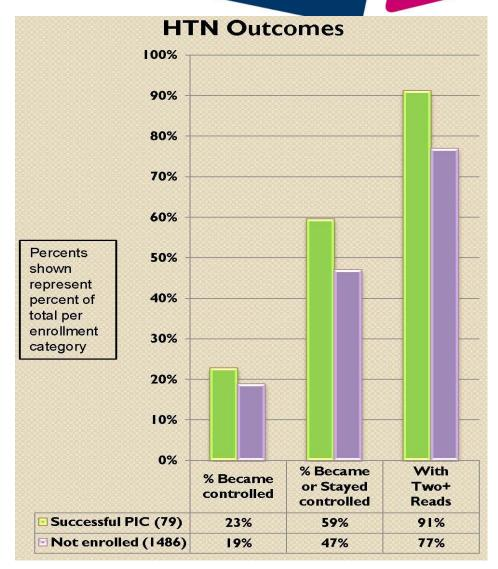
Graph of Measures

Project Impact by the Numbers



OUTCOMES OF HYPERTENSIVE PATIENTS WITH DEPRESSION

- •Total HTN Patients: 1651
- •Enrolled: 165
- •Enrolled, Completed, Kept appt and PHQ9 improved: 79
- •Not Enrolled: 1486





OUTCOMES OF DIABETIC PATIENTS WITH DEPRESSION

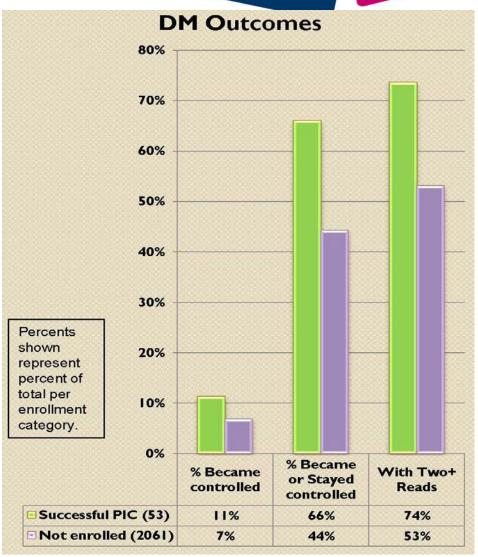
•Total DM Patients: 2171

•Enrolled: 111

•Enrolled, Completed, Kept appt

and PHQ9 improved: 53

•Not Enrolled: 2061





PCMH and Integrated Care Management. Synergy Team Program Goals

- Augment behavioral health services in a patient centered medical home (PCMH) that does not have strong co-location resources
- Implement evidence-based models for treatment of patients with poorly controlled depression and at-risk drinking with chronic medical conditions (diabetes, CAD, CHF)
- Develop a joint care management "synergy" team approach to support and manage these complex patients
- Uses RN care manager, LCSW, psychiatrist in a "virtual" mode as standard approach
- Evaluate clinical outcomes, patient and provider satisfaction and cost



RN Accountable Care Managers

- Complete ComprehensiveBaseline Assessment
- Monitor PHQ-9 and AUDIT-C.
- Chronic Disease Education: treatment and targets reviewed until pt can verbalize.
- Assist appointments, home care, community referrals, Access-a-ride.
- Define member goals and assess progress toward them.
- Use client-centered motivational strategies to promote wellness.

Montefiore

Psychiatrist

- Case reviews with Synergy team and regular meetings with BHM for patients not at target goals
- EMR review and PCP "coaching" of psychotropic medication treatment through the EMR
- Provide onsite face to face treatment for complex patients and for those not responding in a reasonable time frame
- Available for telephone or email advice and collaboration

 Montefiore

Baseline Clinical Characteristics of Pilot Sample (n = 55)

- Mean HgBA1c =7.9 (n=36)
- Mean PHQ9 Depression Score = 14.5
- Mean AUDIT-C score = 3.7 (n= 11)
- Mean Framingham Risk Score = 20% (n=43);
 49% with Risk Score of 15% or greater



ITT Preliminary Outcomes (minimum of 8 weeks of enrollment)

46% of patients with threshold depression
 (n=50) had a clinically significant 5 point
 reduction in PHQ9; Of these patients, the mean
 scores decreased from 15.0 to 7.9

 44% of patients had a reduction in score to <10, indicating a return to subclinical depressive symptoms; of these patients, the mean scores decreased from 12.9 to 6.5



Diabetes and Depression Data

At Baseline: 34% (n=17) had HbA1c >8 and PHQ9>10.

After Synergy participation for at least 8 weeks:

- Mean HBA1c reduced from 9.56 to 8.40 (12% reduction)
- Mean PHQ9 reduced from 15.2 to 10.8 (29% reduction)
- Mean LDL was reduced from 130.2 to 125.0 (3% reduction)
- 59% of this subgroup had a HgBA1c reduction of 0.5 or greater



Moderate CV Risk Subgroup Analysis

At baseline: 48% had Framingham risk scores >15 After Synergy participation for a minimum of 8 weeks:

- Mean HBA1c reduced from 8.2 to 7.2 (13% reduction)
- Mean PHQ9 reduced from 13 to 10.3 (20% reduction)
- Mean LDL reduced from 115.8 to 106.4 (8% reduction)



Next Steps

- Scale PCMH and collaborative care models for BH integration across the Montefiore outpatient network
- Pilot improved primary care access in a CMHC operated by Einstein-Montefiore through NYSOMH grant
- Started integrated care management assessments in NYS Health Homes Program as part of the Bronx Accountable Healthcare Network



<u>Challenges</u>

- What is the role of C-L Psychiatry in inpatient and outpatient sectors?
- How do we strengthen HIT processes and content to support BH integration at all levels?
- Are Psychiatry and Behavioral Health Networks Ready to support Measurement Based Outcomes as proposed by the new MU Stage 2 measures?

